
Montcalm County

4-H Horse and Pony Record Book

12 – 14 years old



Name:	4-H Age:
Date of Birth:	Years in Horse Project:
4-H Club Name:	
Horse/Pony 4-H Club Leader:	
Exhibitor Number:	
Date Began Record Book:	Date Completed Record Book:







MSU is an affirmative-action, equal-opportunity employer. Michigan State University Extension programs and materials are open to all without regard to race, color, national origin, gender, gender identity, religion, age, height, weight, disability, political beliefs, sexual orientation, marital status, family status or Veteran status.

Rev. 01/2025

Objectives of the 4-H Horse Project: To develop leadership, initiative, self-reliance, and sportsmanship. To experience the pride and responsibility of owning a horse or pony and to learn care, feeding, and management of the animal. To learn safety precautions to prevent injuries to themselves, to others, or to their mounts. To prepare for citizenship responsibilities by working together in groups and supporting community projects and activities. To appreciate horseback riding as a healthy and wholesome form of recreation. I understand that this is a completed Horse Project Record Book as required. 4-H'ers Signature: 4-H Leader's Signature:

Why Keep Records?

When was your horse wormed? What does your horse eat? How much bedding do you use?

Careful record-keeping helps to answer these and other "hard-to-answer" questions at a moment's notice.

Properly kept records will give you a clear picture of what you have done in your horse project. In fact, at the end of the year, you will have solid facts rather than haphazard "guesstimates".

Keep this record as a part of your 4-H member personal record, as this information is helpful if you ever apply for 4-H awards or a 4-H scholarship.

REMEMBER: Records are not only for your benefit...they are the key to your horse's future!

MSU Montcalm Extension

211 W. Main Street, P.O. Box 368 Stanton, Michigan 48888

https://www.canr.msu.edu/montcalm-county/montcalm county 4 h

Phone: (989) 831-7500 Fax: (989) 831-7515

Determining Skill Level Placement

- Evaluators should use the following checklist to determine skill-level placement
- When a rider has mastered all the skills at their level and 50% of the skills on the next level, they may move up and continue to work on the remaining skills.
- Put a checkmark next to the riding level the 4-H'er will be riding at.

Knows when and how to pass safely	Remains on the rail
Moves in and out of a crowd safely	Maintains proper distance around othe horses
_ WALK/TROT:	
_ Leads safely	Stops with control
_ Mounts and settles horse _ Dismounts safely _ Ties with a quick-release knot	Executes a 90 degree turn on the haunches Maintains a controlled walk
_ Maintains a controlled trot	Backs at least 4steps
NOVICE – All previous plus:	
_ Lopes a controlled small circle	Recognizes correct leads
_ Recognizes diagonals	Recognizes gaits
INTERMEDIATE – All previous plus:	
Executes a 180 degree turn on the haunches and forehand	Maintains correct leads on the railLengthens the trot
_ Lengthens the walk _ Executes simple lead changes	Backs and "L"
Performs a figure 8 with lead changes	Transitions from walk to lope
_ ADVANCED – All previous plus:	
_ Side passes	Hand gallops with control
_ Serpentines at the trot	Back through figure 8
Executes a 360 degree turn on the haunches and forehand	Counter cantersFlying lead changes (optional)
Leader's Signature:	Date:

Description of Primary Horse/Pony Project

Attach Photo Here

Photo should show ENTIRE HORSE clearly

Registered Name of Horse: _				
Horse's Nickname:			Year Born:	
Breed:		_Registered:	Not registered:	
Color:		Mare:	Gelding:	
Horse's Height:		Horse's	Weight:	
I own this horse:	_Purchase Date	e:	I lease this horse:	
Please describe your horse:				

Description of Secondary Horse/Pony Project

Attach Photo Here

Photo should show ENTIRE HORSE clearly

Registered Name of Horse: _				
Horse's Nickname:			Year Born:	
Breed:		Registered:	Not registered:	
Color:		Mare:	Gelding:	
Horse's Height:		Horse's We	eight:	
I own this horse:	_Purchase Date	:	I lease this horse:	
Please describe your horse: _				


Horse Health

Veterinarian's Name:_		Phone #:	
		ou take your horse's/pony's vital s	
Temperature:	Respiration:	Pulse:	
Immunizations:			
		ations do you give your horse/pony	
Why/how often do yo	u deworm your horse?		
Dental Care:			
Equine Dentist's Name	e:	Phone #:	
		this year?If yes, please expla	in
Hoof Care:			
Farrier's Name:		Phone #:	
How often do you get	your horse's hooves trimmed	d?	
Does your horse have	shoes?If yes, why? _		
Coggins Test (Please at	tach a copy of the current test i	results):	
Date Taken:			
Exams, Illnesses and I	njuries:		
Did your horse get hur	t or sick this year?	f yes, please describe it:	
If not, please explain v	 what you did to maintain you	r horse's health:	
, ,	, , , , , , , , , , , , , , , , , , , ,		

Feeding and Bedding

Housing and Bedding:

Describe where your horse/pony lives. Make sure to include details of the barn/shelter, bedding
pasture, etc
Feeding:
Describe what all you feed your horse/pony. Do they get grain, supplements, treats, minerals?



Project Plans and Results

What were your goals for <u>this year</u> ?
Did you accomplish these goals?
Based on what you learned throughout this year on setting goals and working to achieve them, what could you do differently, keep the same, or improve upon for next year?

Educational Experiences

Please list any seminars, clinics, demonstrations, meeting presentations or educational books that you completed this year. (Examples: Showmanship Clinic at MSU; Equine nutrition speaker at 4-H group meeting; Vet-a-Visit; Communicating with Your Horse book by John Lyons; Learning to Groom video)

Date:	Event/Topic:	
Date:	Event/Topic:	
What I learned:		_
Date:	Event/Topic:	
Date:	Event/Topic:	

Attach additional page(s) if necessary.


Show Record

Date:	Show:	Class:	Placing:
Date:	Show:	Class:	Placing:
Date:	Show:	Class:	Placing:
Date:	Show:	Class:	Placing:
Date:	Show:	Class:	Placing:
Date:	Show:	Class:	Placing:
Date:	Show:	Class:	Placing:
Date:	Show:	Class:	Placing:
Date:	Show:	Class:	Placing:
Date:	Show:	Class:	Placing:
Date:	Show:	Class:	Placing:
Date:	Show:	Class:	Placing:
Date:	Show:	Class:	Placing:
Date:	Show:	Class:	Placing:
Date:	Show:	Class:	Placing:
Date:	Show:	Class:	Placing:
Date:	Show:	Class:	Placing:
Date:	Show:	Class:	Placing:
Note: If you we	ere unable to show this yea	r, please explain why:	

Basic Horse Knowledge – Educational Page

Educational Page

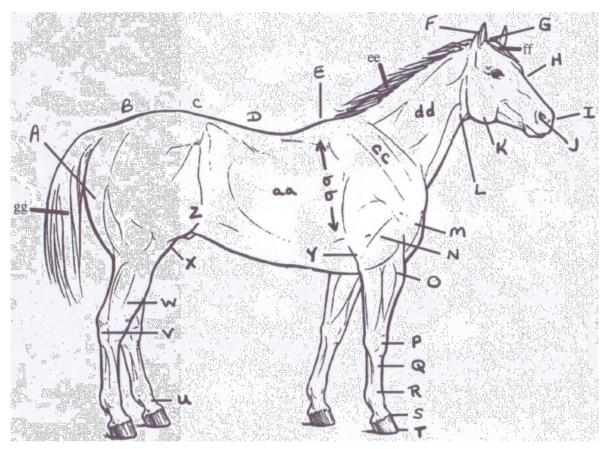
FACE MARKINGS Do you know a horse's face markings?



Grooming Curry Comb Body Brush Hoof Pick Mane Comb Sweat Scraper Dandy Brush Pulling Comb E G F

Educational Page

Label each part with the correct letter Label each name with the correct letter 8-11 (11) | 12-14 (22) | 15-19 (all)



Arm	Elbow	Muzzle
Back	Face	Neck
Barrel/Ribs	Fetlock Joint	Nostril
Buttock	Forearm	Pastern
Cannon Bone	Forehead	Poll
Cheek	Gaskin	Shoulder
Chest	Heart Girth	Stifle
Coronet Band	Hock	Tail
Crest	Hoof	Thigh
Croup/Rump	Knee	Throat Latch
Ear	Loin	Wither

Photographs of Your 4-H Horse/Pony Project

Add more pages if needed

My 4-H Horse/Pony Project Record Book Score Sheet

4-H Member:			
4-H Club:			

Page #		Possible Points	Your Points
1	Cover Sheet	5	
	All information neat and complete.		
2	Why Keep Records	5	
	All signatures included.		
3	Skill Level	5	
	Leader's signature.		
4-5	Description(s) of Project	10	
	All information is neat and complete.		
	Includes photograph of project animal(s).		
6	Health Records	10	
	All information is neat and complete.		
6	Coggins	10	
	Current copy attached-required.		
7	Feeding and Bedding	10	
	All information is neat and complete.		
8	Project Plans and Results	5	
	All information is neat and complete.		
9	Education Experiences	10	
	All information is neat and complete.		
10	Show Record	5	
	All information is neat and complete.		
11-12	Educational Pages	20	
	All information is neat and complete.		
13	Photographs	5	
	Photographs are neatly arranged.		
	Total Points	100	
	A: 90 points or above, B: 80 – 89 points,		
	C: 79 points and below		
	Grand Total		